



# TS 73V TS 73V BC DC

Door closer

# Easy to fix, and even easier to adjust

#### Outstanding versatility. Quality assured.

Tested to EN 1154.

The classic dormakaba TS 73 range has matured into the world's most specified hydraulic door closer for all types of interior doors. Its pedigree has been proven by the countless imitations that have appeared over the years.

With the introduction of the TS 73 V, now more than ever, this technically superior closer has more features and has become simpler to specify and install.

The spring strength of the closer can now be easily and steplessly adjusted by mean of an allen key, ensuring optimum performance in every situation.

Certified to ISO 9001.

#### Plus points...

#### ...for the trade

- The TS73 V covers the application and spring strength requirements of most standard interior doors (parallel arm bracket included with closer).
- Non-standard door and frame details are no problem with our wide range of fixing brackets and accessories.
- Stockholding requirements are reduced to a minimum without affecting service levels.

#### ...for the installer

- Quick and easy to fix completely straightforward.
- Closing speed, latching speed and spring strength all simply adjusted with common handtools.
- Each boxed unit comes complete with fixings for timber and a parallel arm conversion bracket.

# ...for the specifier/architect

- Compact dimensions in a classic shape.
- · Versatile in application, with a wide range of finishes.
- Designed to cope with most door and frame details, and backed by a wide range of accessories.

#### ...for the user

- Peace of mind a closer that works well and goes on working year after year.
- High mechanical efficiency, low sensitivity to temperature change, wide opening angle, pressure relief valve to protect hydraulics from abuse.
- Optimum wall and door protection thanks to "thinking" backcheck

Data and features			TS73 V	TS73 V BC DC
Closing force	Size		EN	EN
adjustable			2-4	1–4
Standard doors <sup>1)</sup>	≤ 110	00 mm	•	•
External doors,				_
opening outwards <sup>1)</sup>				_
Fire and smoke check doors <sup>1)</sup> ≤ 1100 mm		•	•	
Non-handed			•	•
Arm	Sto	andard	•	•
Closing force adjustabl means of setting screw	,		•	•
Closing speed adjustab 2 separate valves		)° – 15° – 0°	•	•
Backcheck	self-reg	ulating	•	•
	adjustal	ole		
	at valve			•
Adjustable latching action by arm		•	•	
Delayed action			-	•
Hold-open			0	0
Weight in kg			1.3	1.3
Dimensions in mm	Length		225	245
	Depth		40	46
	Height		60	60
Door closer tested to E 1154	N		•	•
<b>(€</b> mark for construction	on product	S	•	•
2.1/				

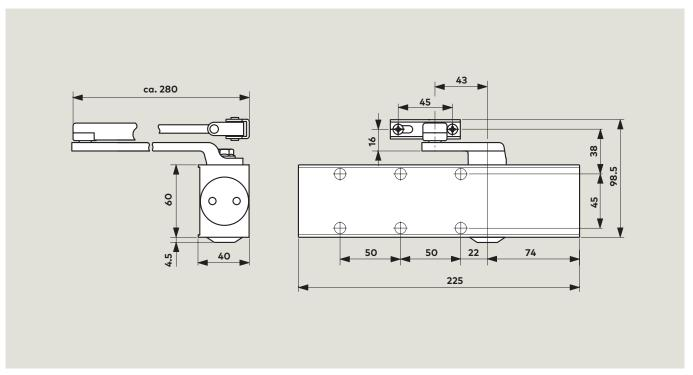
2 Yes - No " Option

<sup>1)</sup> For high and heavy doors, external doors, and for doors required to close against high wind pressure, we recommend dormakaba TS 83.

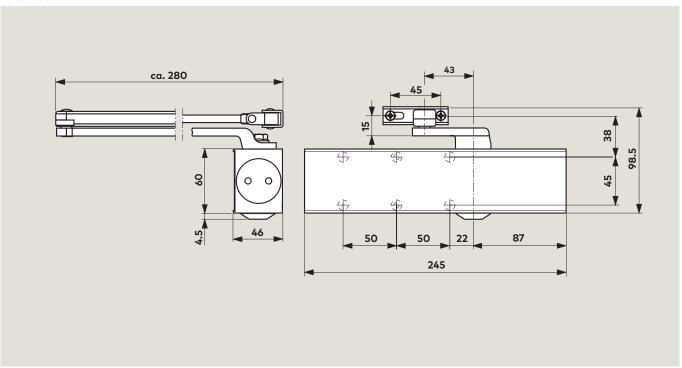


The TS 73 V complies with the requirements and/or recommendations of the following: CERTIFIRE approved for fire doors ITT 120; MM/IMM 240; Ref. CF 117

# TS73 V EN2-4

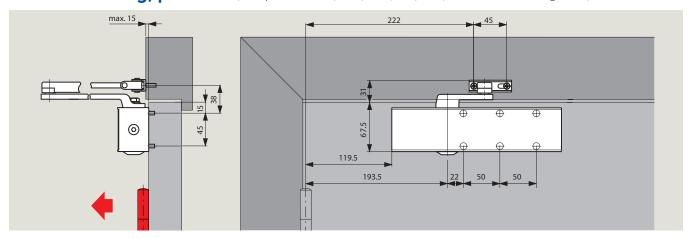


# TS73 V BC EN1-4

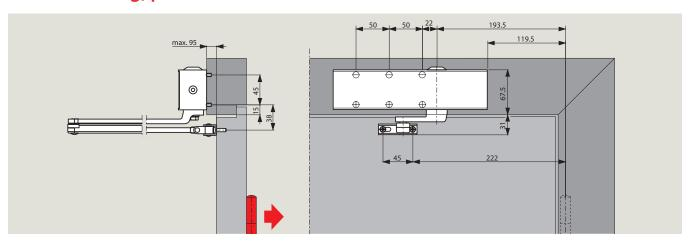


dormakaba TS 73 V

# Door leaf fixing, pull side (example shows LH (ISO 6) door; RH (ISO 5) doors mirrored arrangement)



# Transom fixing, push side (example shows LH (ISO 6) door; RH (ISO 5) doors mirrored arrangement)

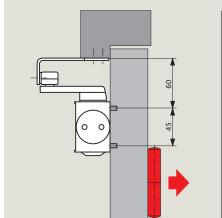


With transom-fixed closers, the backcheck comes in later at between 85° and 90°,

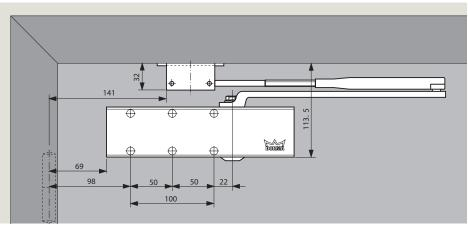
depending on the door thickness and projection of the hinge used.

# Door leaf fixing, push side (parallel arm installation)

Example shows RH (ISO 5) door; LH (ISO 6) doors mirrored arrangement



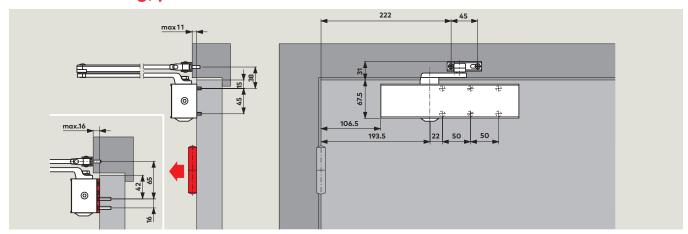
With transom-fixed closers, the backcheck comes in later at between 85° and 90°, depending on the door wthickness and projection of the hinge used.



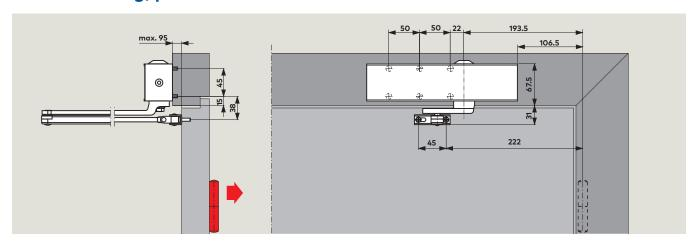
#### **Technical details**

installation	interior door	closer	
	widths up to	size	
standard/frame	1100 mm	2 – 4	
parallel arm	950 mm	2 – 3	

# Door leaf fixing, pull side (example shows LH (ISO 6) door; RH (ISO 5) doors mirrored arrangement)



# Transom fixing, push side (example shows LH (ISO 6) door; RH (ISO 5) doors mirrored arrangement)

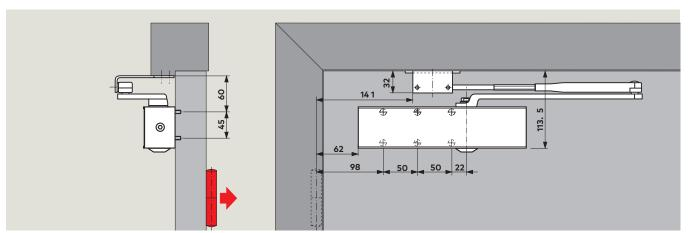


With transom-fixed closers, the backcheck comes in later at between 85° and 90°,

depending on the door thickness and projection of the hinge used; the delayed action, on the other hand, releases the door at an earlier point in its closing sweep.

# Door leaf fixing, push side (parallel arm installation)

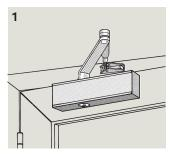
Example shows RH (ISO 5) door; LH (ISO 6) doors mirrored arrangement



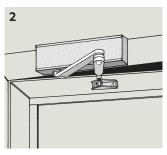
With parallel arm application, the backcheck comes in later at between 85° and 90°, depending on the door thickness and projection of the hinge used; the delayed action, on the other hand, releases the door at an earlier point in its closing sweep.

Technical details			
installation	interior door close		
	widths up to	size	
standard/frame	1100 mm	1 – 4	
parallel arm	950 mm	1 – 3	

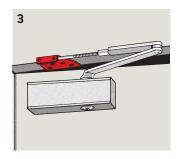
dormakaba TS 73 V



Standard installation



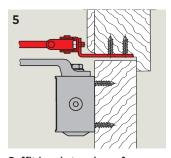
Frame installation



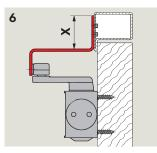
**Parallel arm installation** (The above bracket is now supplied with every TS 73 standard closer.)



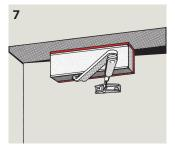
**Hold-open arm installation** Adjustable for hold-open up to 150°.



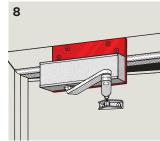
Soffit bracket and arm for standard installation with shaped architrave



Parallel arm bracket with upstand (X = upstand 35 or 60 mm)



Angle bracket installation
Frame installation for outward
opening doors with extra deep
reveals.



**Drop plate installation**For installation on frame (or door) when direct fixing of closer is not possible.

# **Specification text**

# dormakaba TS 73 V

rack and pinion door closer; with adjustable power size EN 2 – 4, according to EN 1154, carries the CE mark, integral self-regulating backcheck; closing speed adjustable in two independent ranges and adjustable latch action.

Non-handed.

# dormakaba TS 73 V BC DC

rack and pinion door closer; with adjustable power size EN 1 – 4, according to EN 1154, carries the CE mark, Certifire approved, integral self-regulating backcheck; adjustable delayed action, closing speed adjustable in two independent ranges and adjustable latch action. Non-handed.

### Accessories

# Colour Silver Gold Special (sim. RAL Polished Chrome Polished Brass

### Make dormakaba TS 73 V

TS 73 V TS 73 V BC DC

# Features and optional functions

#### With "thinking" backcheck (BC)

Thanks to an innovative design concept, the resistance developed by this backcheck system as the door is opened beyond approx. 70° is directly proportional to door acceleration.

It is almost imperceptible when the door is opened slowly. However, if the door is opened hastily, the backcheck responds in equal measure.

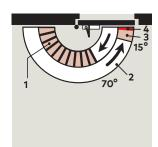
And if the door should be flung open at speed – whether deliberately, thoughtlessly, accidentally or as a result of a gust of wind – the backcheck reacts at full strength, protecting the wall and door from damage.

If no backcheck function is required, the system can simply be switched off.



This model with its additional, integrated delayed action enables the closing cycle to be retarded within an adjustable range from  $180^{\circ}-70^{\circ}$  so that disabled persons, mothers with prams and people carrying bulky items are able to pass through the door without difficulty.

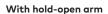




- 1 Self-regulating backcheck
- 2 Infinitely variable closing speed in the range 180° – 15°
- 3 Infinitely variable closing speed in the range 15° 0°
- **4** Adjustable latch range (by arm)



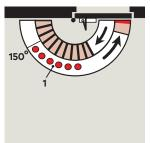
- 7000 2
- 1 Adjustable delayed action
- 2 Fully controlled closing with adjustable speed



Combining the TS 73 V with a hold-open arm enables the door to be held open at an appropriate angle (up to approx. 150°) Hold-open arm with switch: The hold-open function can be switched on and off by the user by simply pressing a switch.



**1** Hold-open range



Hold-open arms are not permitted on fire doors

# dormakaba UK & Ireland

E: info.gb@dormakaba.com

Wilbury Way, Hitchin Hertfordshire SG4 OAB

T: +44(0)1462 477600 F: +44(0)1462 477601

Lower Moor Way Tiverton, Devon EX16 6SS

T: +44(0)870 000 5625 F: +44(0)870 000 5397